# Tenterfield Drinking Water Health Card

### Water Quality

A clean water supply is vital to the health and wellbeing of the Tenterfield Township. Water undergoes regular and thorough testing at many points of the treatment and distribution system. Water samples are sent to accredited laboratories to ensure residents have a safe and secure drinking water supply.

Good rains and continued rainfall in July, August and October 2020 continued rains through January to October 2021 have seen the dam continue to overtop. As a result we have seen an increase in water quality and made the need for pumping water from the bores to be put on hold. The RO plant has been reactivated to continue the testing regime, as laboratories have now opened as COVID-19 still impacts operations.



Figure 1: View of Dam Wall October 2021

# Tenterfield Drinking Water Health Card

Occasionally you may notice your water is a little different to usual. Read below for our recommended water quality solutions.

### • Discoloured water

#### **Discoloured or cloudy water**

Discoloured or cloudy water is usually because of a change within your water pipes. An increase in water flow rate or swift change in direction of water flow in the pipes can stir up sediment. The sediment makes the water look discoloured but is harmless, and safe to drink.

#### What to do

To clear up the discolouration try running a garden tap closest to your water meter for around 2 minutes and then see if the water is clear when run into a glass. Remember to catch the running water in a bucket to use on your garden.

If the water doesn't clear, contact us via email Coucnil@tenterfield.nsw.gov.au

#### White water

When air is trapped inside pressurised water pipes, it is converted to tiny air bubbles which gives water a white or milky appearance. This water is still safe to drink.

Air can enter the water supply causing the discolouration during repairs to the pipe network.

### What to do

Catch water in an open container and it will become clear within a few minutes. The bubbles will clear from the bottom of the glass upward

#### • Hard water

Hard water is caused by a higher than usual concentration of calcium and magnesium salts in water. Water hardness levels are monitored on a regular basis in conjunction with Laboratory Services and reported as mg/L (milligrams per litre) of calcium carbonate.

### • Taste or smell of chlorine

The water is safe to drink. The smell will disappear simply by leaving a jug of water uncovered in the fridge for a short period of time.

### • 'Dirty' tasting and smelly water

The water is safe to drink. If there is an odour or 'dirt' in the water, flush the tap for approximately 1 minute before using. This will flush the pipes out.

# Tenterfield Drinking Water Health Card

### Tenterfield Drinking Water Health Card

Health Cards will be prepared monthly and will report how our drinking water meets the quality levels set by the Australian Drinking Water Guidelines and NSW Health requirement in key areas.

We test for a range of water quality characteristics, guided by the Australian Drinking Water Guidelines. The guidelines:

- set the standards for good quality drinking water
- outline good practices for operating a water supply system
- help protect public health
- tell us how drinking water should look and taste.

The characteristics are categorised as physical, chemical and microbial.

Physical	Chemical	Microbial
Turbidity	Free chlorine	Pathogens
Total dissolved solids	Inorganic chemicals (dissolved salts)	Cyanobacteria
Conductivity	Organic compounds	
рН		
Hardness		
Temperature		
Dissolved oxygen		
Colour		
Taste		
Odour		

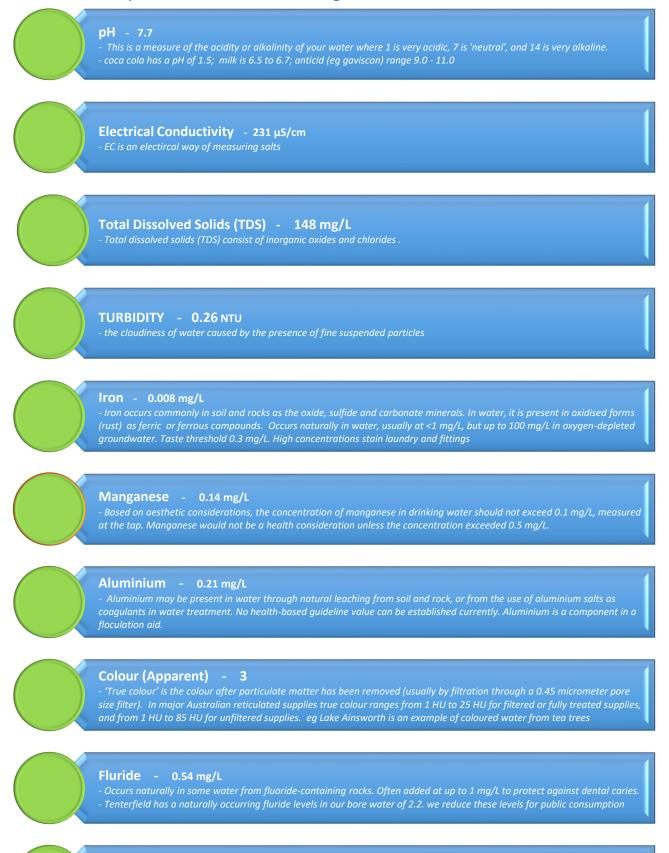
Our Health Card will be reporting on the following items - based on Australian Drinking Water Guidelines (ADWG) and NSW Health

Characteristics	Unit of measure	ADWG levels
E. coli	MPN/100 mL	not detected in 100 mL
turbidity	NTU	0.0 to 0.5
true colour□	HU	15
рН	pH units	between 6.5 - 8.5
Total dissolved solids	Mg/L	600mg/L
fluoride	mg/L	1.5*
iron	mg/L	0.3
aluminium	mg/L	0.2
manganese	mg/L	0.1

Measures		
1 milligram (mg)	0.001 gram (g)	
1 gram (g)	1000 milligrams (mg)	
1 kilogram (kg)	1000 grams (g)	
1 Litre (L)	1000 millilitres (mL)	
1 millilitre (mL)	0.001 Litres (L)	
NTU	Nephelometric Turbidity Units	
HU	Hazen Units	
	(also referred to as TCU (True Colour Units)	
MPN	Most Probable Number (MPN) is a method used to estimate the	
	concentration of viable microorganisms in a sample	

# **Drinking Water Health Card**

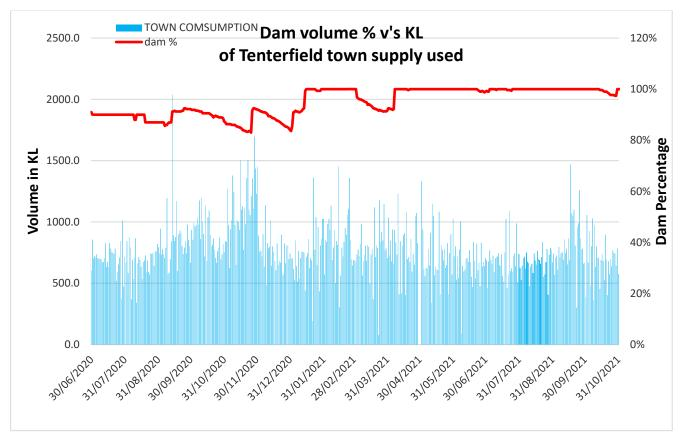
### Snapshot of Current Drinking Water Health – October 2021



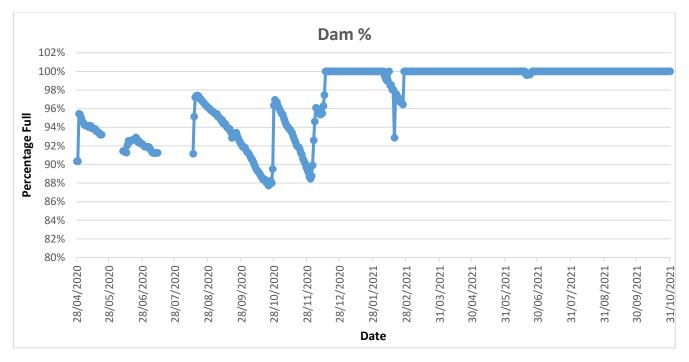
Escherichia coli (E. coli) (pathogenic) - <1 MPN/100mL

There have been no reported outbreaks of waterborne disease associated with pathogenic E. coli in Australia. Protecting source waters from contamination by human and livestock waste will reduce the potential presence of pathogenic E. coli.

# Water Storage and Usage



Graph 1 Dam % Levels and Consumption



Graph 2 New Data logger Dam % Graph

# Feedback

Residents are welcome to report any feedback or changes to their water appearance or quality by emailing <u>council@tenterfield.nsw.gov.au</u>

Links:

<u>Australian Drinking Water Guidelines</u> <u>NSW Department of Industry supports local utilities (Councils) in providing water</u> <u>supply and sewerage services</u>

### **Internal Documents:**

The following documents can be found on Council's Internet Page -

Water Supply (includes Water Restrictions)

Drought Management Plan

Water Conservation & Demand Management Plan